

Raw material impact of the lithium ion battery surge

Simon Moores, Managing Director Benchmark Mineral Intelligence

BMO Capital Markets, Global Metals & Mining Conference Hollywood, Florida, US 28 February 2017

www.benchmarkminerals.com



What is Benchmark?



Price Assessment Subscriptions

(Raw Materials)

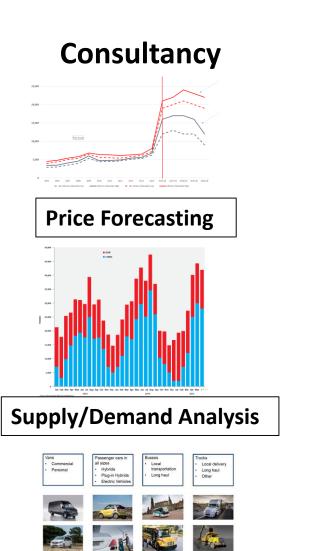




Lithium

Graphite

Cobalt



Raw Material Market blueprints

Events

Industry conferences





Investment seminars





Benchmark World Tour 2017



- Global investment seminars on lithium ion battery supply chain
- 14 cities in 2017
- ½ day, free to attend
- http://benchmarkminerals.com/worldtour2017/



- Vancouver, Canada, Friday 21 April
- Toronto, Canada, Monday 24 April



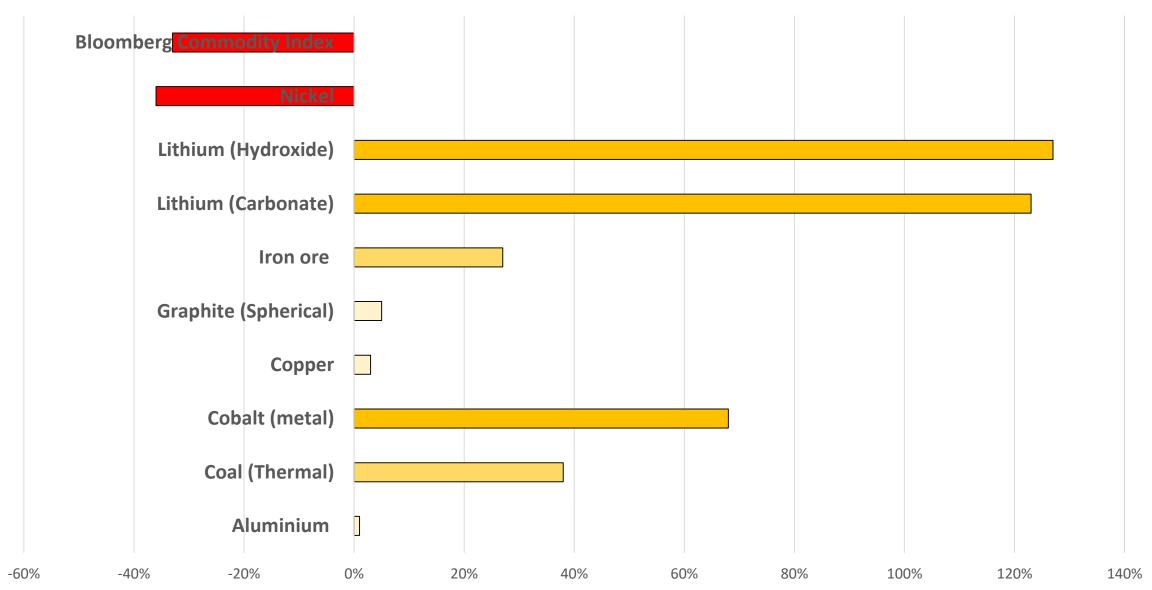




Prices: 2015 v 2017

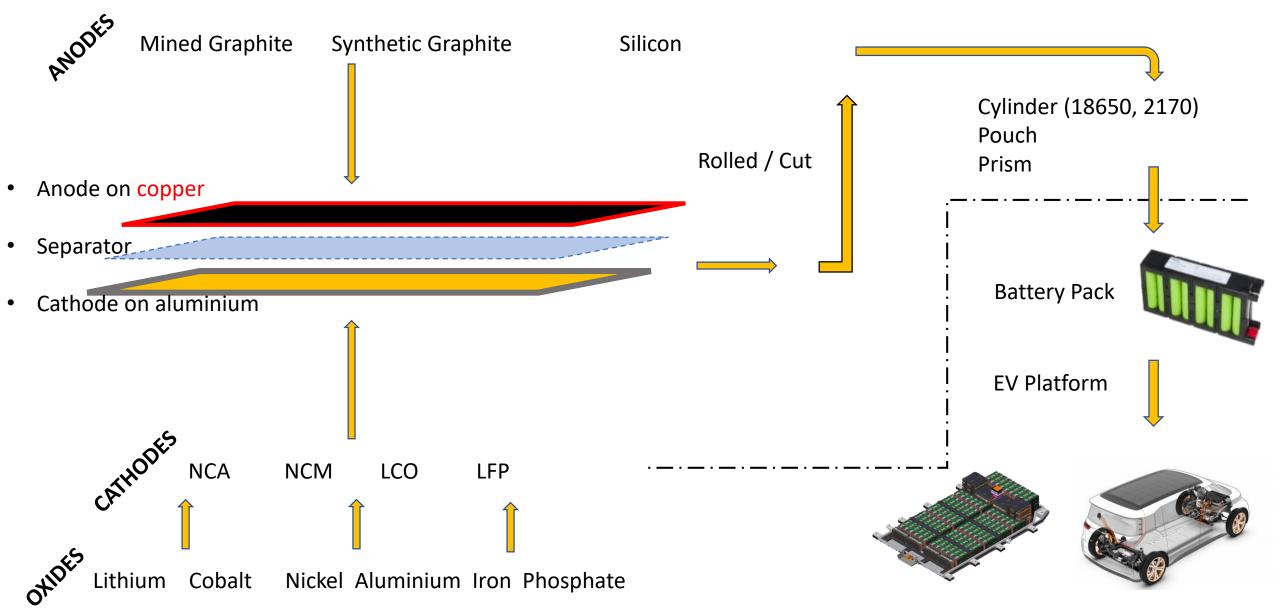


Mineral & Metal Prices: Feb 2015 versus Feb 2017

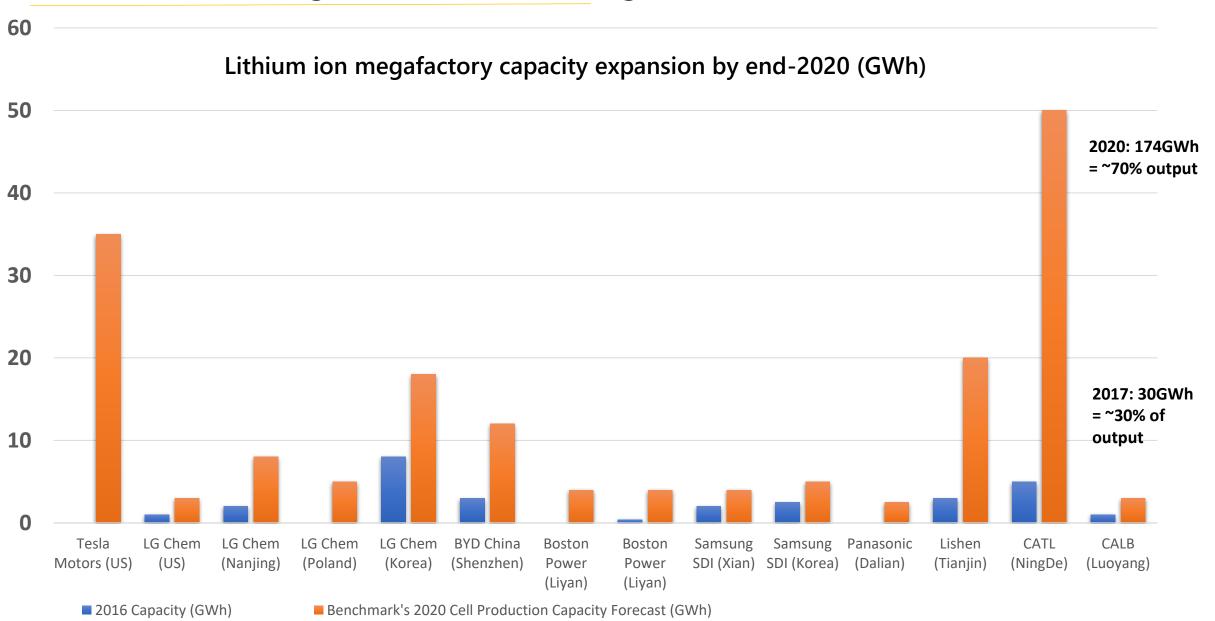


Lithium ion batteries: From mine to market





The lithium ion megafactories are coming...



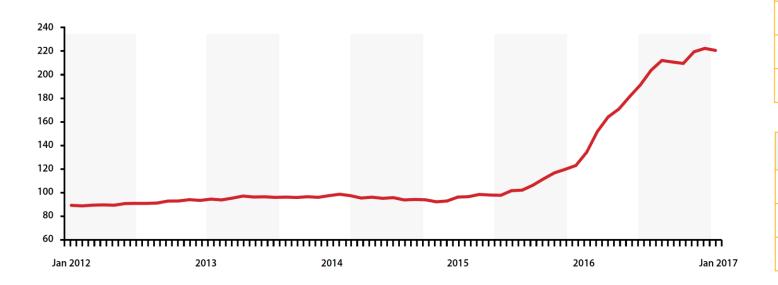






- o Up 2-3 x outside of China
- O Up 3-4 x within China
- o Lithium Carbonate & Lithium Hydroxide, both key battery raw materials

BMI LITHIUM PRICE INDEX



| LITHIUM CARBONATE (GLOBAL AVERAGE) | | | | |
|------------------------------------|----------|--|--|--|
| Current price | \$11,938 | | | |
| Last price | \$12,000 | | | |
| % change | -0.5% | | | |

| LITHUM HYDROXIDE (GLOBAL AVERAGE) | | | | |
|-----------------------------------|----------|--|--|--|
| Current price | \$16,625 | | | |
| Last price | \$16,875 | | | |
| % change | -1.5% | | | |







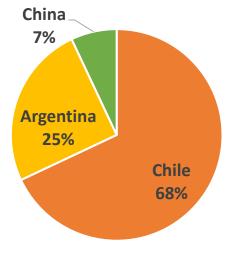
180-185k tpa LCE



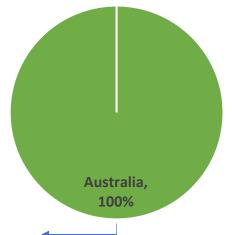
76-83k tpa LCE

Battery grade

(spodumene)



Chile, Argentina, US, China

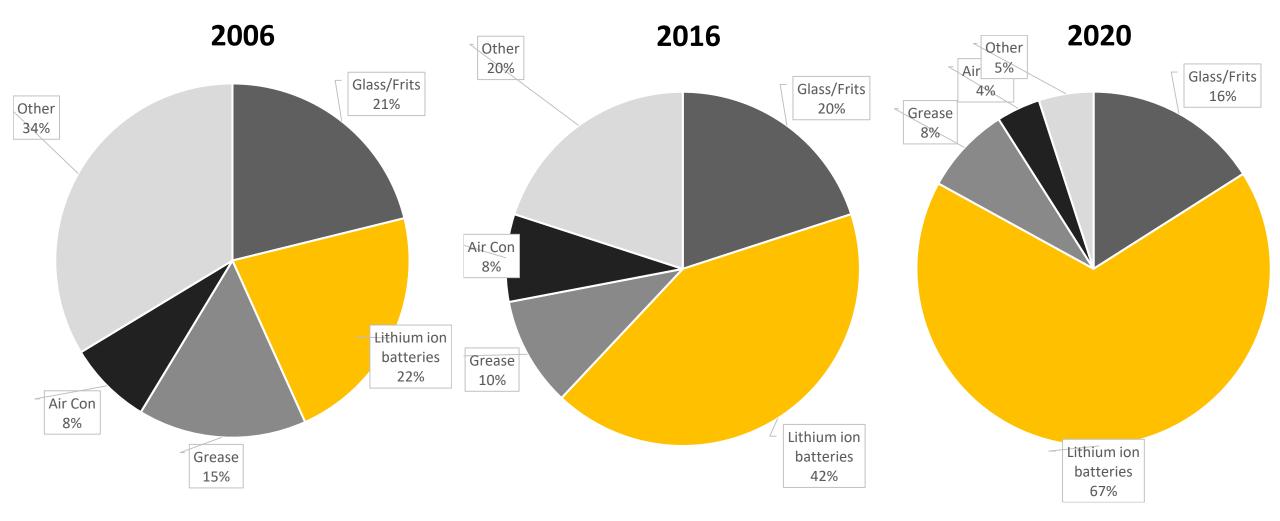


China





Lithium's End Markets

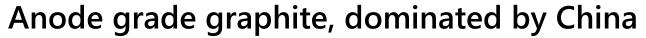


Lithium trends to watch...



- No huge oversupply of lithium
- 5 year growth trajectory: 12-15% a year
- Lithium Carbonate & Hydroxide Prices to remain high for the medium term
 - No price crash
- Spodumene to fill the 2017-2018 supply deficit
 - China has 30% excess capacity
- New brine resources 2020 and beyond
- M&A and JVs to continue
 - Albemarle, Tianqi, Ganfeng most aggressive

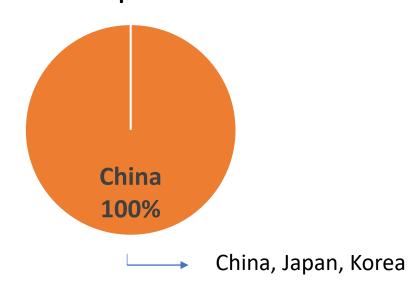








Natural Spherical Graphite

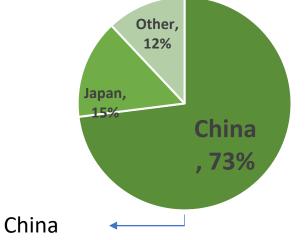


All Graphite

1.5m tpa

Battery grade

90-100k tpa



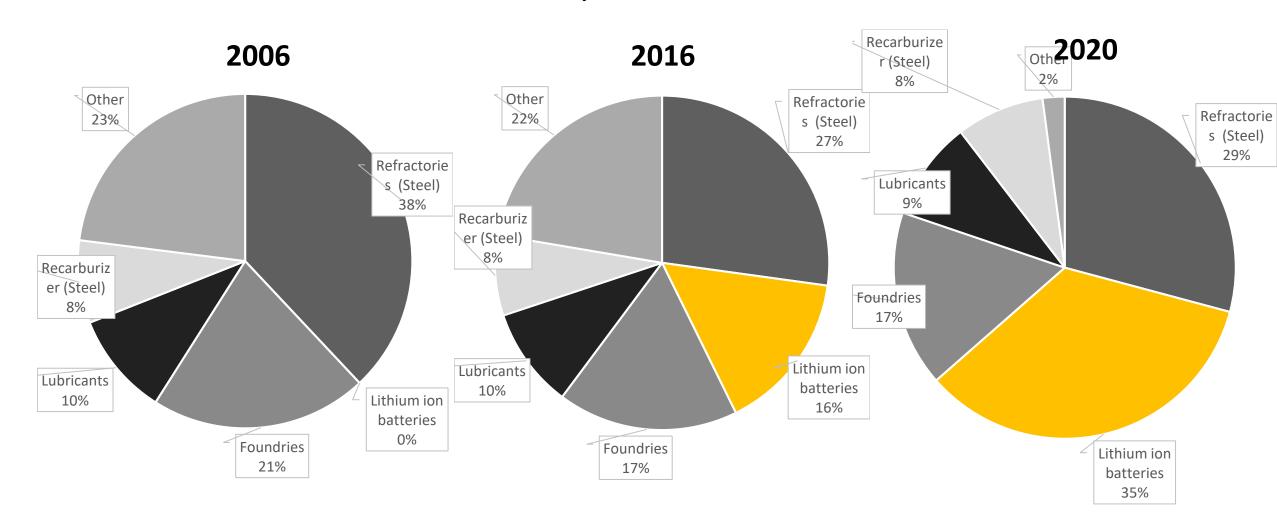


Synthetic Graphite





Flake Graphite's End Markets



Graphite trends to watch...



- 5 year growth trajectory: 13-16% a year
- Natural graphite anodes to increase market share over synthetic
 - Supply issue, improving quality, lower cost
 - Synthetic will operate in a high quality niche
 - CO2 footprint becoming a consideration
- Coated Spherical Graphite to become cheaper
 - From \$12-16/kg today to sub \$8/kg
- Silicon to not be a major substitution factor medium term
 - 3-6% additive to improve capacity

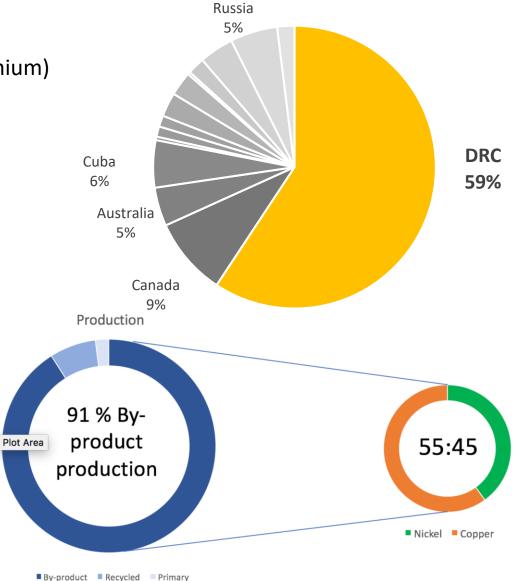


After years of depression, cobalt's price is spiking

BENCHMARK MINERAL INTELLIGENCE

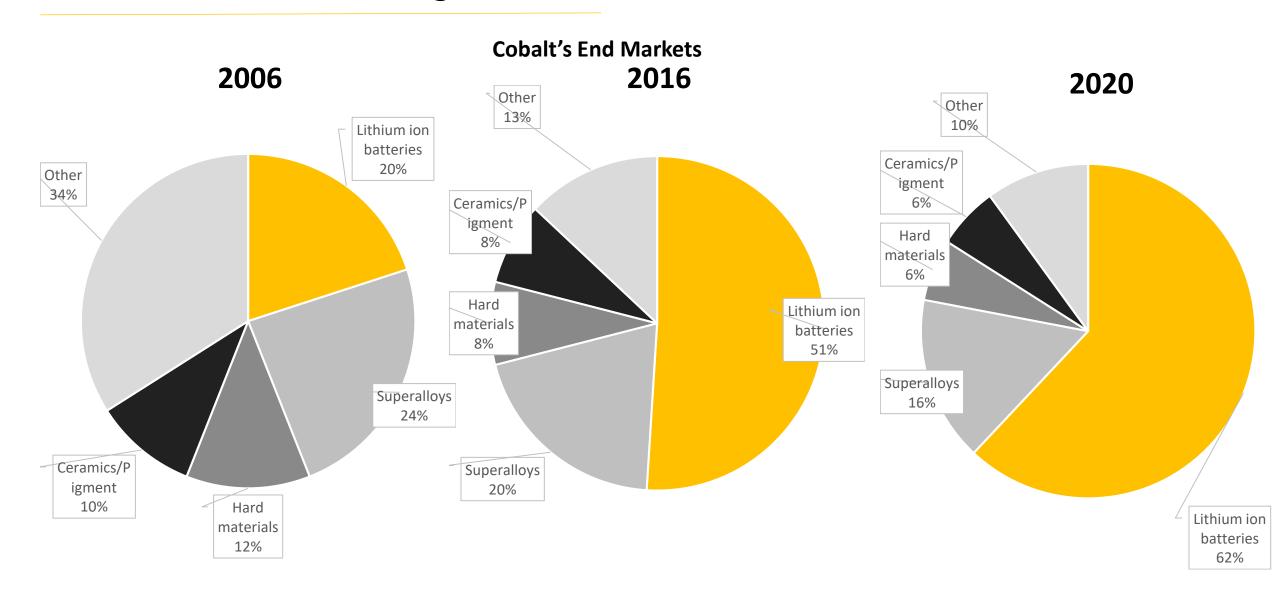
- o 2016: 100,000 tpa market
- LME Cobalt metal Up >60% in 12 months
- Battery grade precursor Cobalt sulphate heptahydrate (premium)





Lithium ion dominance to grow...





Cobalt trends to watch...

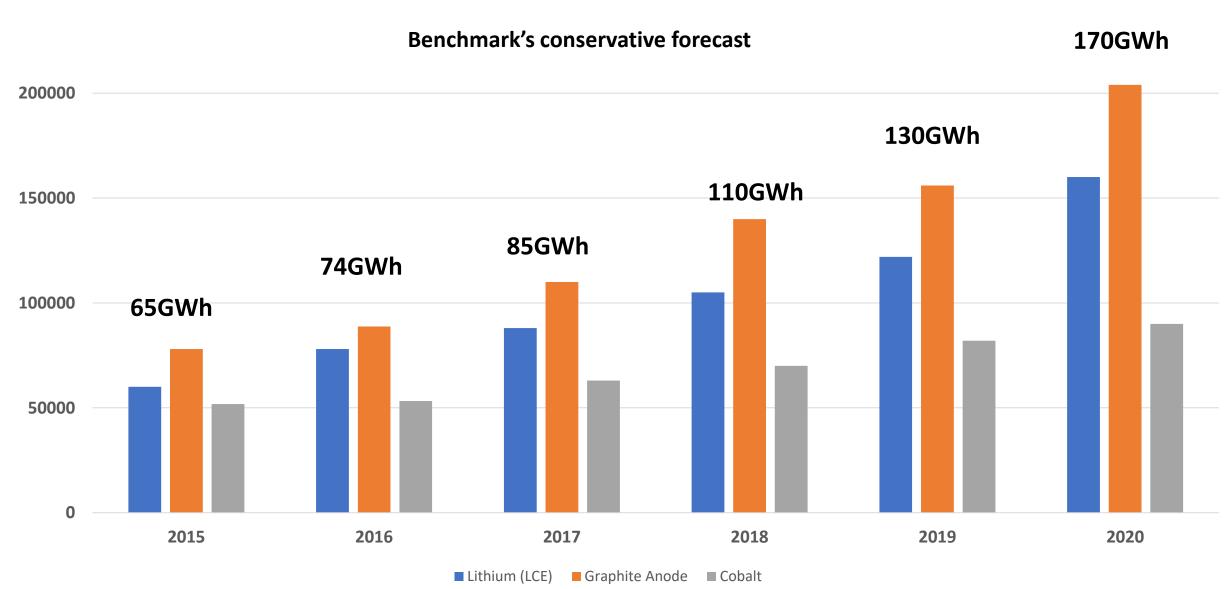


- 5 year growth trajectory: 8-10% a year
- Supply to return H2 '17 Glencore (Katanga) amid rising prices
- Political resolution in DRC emerges
- Rising Prices: >60% increase in 12 months
 - ~\$16/lb versus crisis price of ~\$52/lb
- Battery demand the biggest prevailing factor

What does this mean for raw material demand ...



250000







Each month Benchmark Mineral Intelligence undertakes market price assessments for key minerals and chemicals used in the manufacturing of lithium ion batteries.

Our prices are collected and published through methodologies that are specific to:

- Lithium
- Graphite
- Cobalt

Each price assessment gathers the prevailing volumes traded that month, rather than just a small volume, spot trade.

Benchmark is the world's only company to be dedicated to the collection of lithium ion battery raw material data.

Subscribe to Benchmark's Price Assessments Today Contact Andy Miller on amiller@benchmarkminerals.com

February 2016

Office: +44 20 3289 3076

Office: +44 20 3287 3399

🏏 @benchmarkmin in Benchmark Mineral Intelligence

amiller@benchmarkminerals.com

smoores@benchmarkminerals.com

Renchmark Mineral Intelligence info@benchmarkminerals.com

Benchmark Mineral Intelligence

Andrew Miller

Simon Moores

Analyst

Social:

BENCHMARK





www.benchmarkminerals.com

Lithium Price surge slows in China, but ROW contracts play catch up July 2016 Lithium majors increase prices for carbonate and hydroxide H2 contracts BENCHMARK Hydroxide jumps towards \$15/kg while carbonate moves north of \$10/kg China's domestic rises slow but prices stay high Andrew Miller Analyst BMI Lithium Price Index up 5.5% in June; 43% ytd Office: +44 20 3289 3076 amiller@benchmarkminerals.com H2 Lithium ion battery cathode demand outlook strong on e-bus subsidies China's EV production up for fourth consecutive month Simon Moores Benchmark Mineral Intelligence www.benchmarkminerals.com info@benchmarkminerals.com y @benchmarkmin in Benchmark Mineral Intelligence TERMINOLOGY Lithium feedstock: This refers to lithium concentrate, the majority of which is converted into lithium Benchmark Mineral Intelligence chemicals for a wide range of end markets including lithium ion batteries Lithium chemicals: This refers to any downstream chemicals that are produced from spodumene feedstock or lithium brine. For the purposes of this report, it will refer to the general trend of lithium carbonate and hydroxide: any other chemicals will be specifically cited. Lithium carbonate: the primary base chemical produced by the lithium industry used in a wide range of end markets including lithium ion battery cathodes, ceramics and glass, and pharmaceuticals. Lithium hydroxide: the second largest chemical produced by the lithium industry, traditionally used in the production of greases but also competes with lithium carbonate in the lithium ion cathode sector,

BENCHMARK GRAPHITE

www.benchmarkminerals.com

Graphite

| Price co | llapse | continues | as excess | supplies | prevail |
|----------|--------|-----------|-----------|----------|---------|

- Finer mesh grades come under further price pressures as Chinese producers re-
- Benchmark Graphite Index slumps a further 0.4%, down 16.5% y-o-y
- Seasonal uptick in Chinese consumption outweighed by falling demand
- Further demand side pressures expected in Asia approaching Q2 2016
- Heavy discounts continue as producers attempt to clear stockpiles: High-cost Chinese producers under pressure

Cobalt Chemicals Coming in Q2 2017

Benchmark Mineral Intelligence Ltd. subscriptions are sold on an individual user basis Unauthorised distribution of this information in any form constitutes a violation of copyright law and may result in legal action being brought against you or your company.

Only named subscribers are permitted to access this market review. If you would like to find out more about Benchmark Mineral Intelligence Ltd. subscriptions please contact us on the details below.

Benchmark Mineral Intelligence Ltd. does not provide investment advice. The data and analysis is provided. to use at the subscriber's discretion. Please see the disclaimer at the back of this document for more information or contact us directly.

Lithium

information or contact us directly. Email: info@benchmarkminerals.com

Benchmark Mineral Intelligence Ltd subscriptions are sold on an individual user basis Unauthorised distribution of this information in any form constitutes a violation of copyright law and may

Benchmark Mineral Intelligence Ltd subscriptions please contact us on the details below. Benchmark Mineral Intelligence Ltd does not provide investment advice. The data and analysis is provided

to use at the subscriber's discretion. Please see the disclaimer at the back of this document for more

result in legal action being brought against you or your company.

Only named subscribers are permitted to access this market review. If you would like to find out more about

Graphite